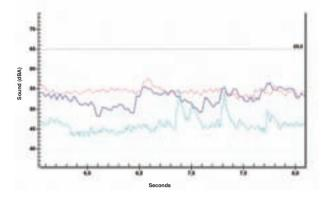
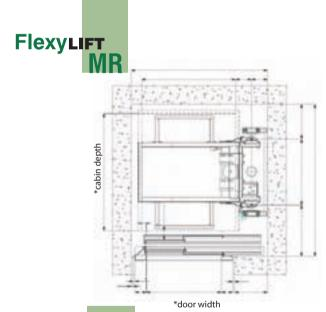
## SOUND LEVEL MEASUREMENTS



Sound in cabin	FlexyLIFT 630	FlexyLIFT 1000
Operation in ascent direction with nominal speed	52 dB	54 dB
Operation in ascent direction on startup	55 dB	58 dB
Operation in descent direction	49 dB	52 dB
Sound in front of shaft door / controller cabinet	FlexyLIFT 630	FlexyLIFT 1000
Operation in ascent direction with nominal speed	54 dB	56 dB
·		
Operation in ascent direction on startup	57 dB	59 dB

surement device in accordance to the ride quality standard ISO 18738


# **PLANNING DATA**



FlexyLIFT

\*door width

\*according to site





Your 1<sup>st</sup> Choice in Lifts

### **KLEEMANN SOLUTIONS**

#### **COMPLETE LIFT SYSTEMS**

- MACHINE ROOM HYDRAULIC / TRACTION SYSTEMS
- MACHINE ROOM LESS HYDRAULIC / TRACTION SYSTEMS
- MAISONLIFT
- EARTHQUAKE RESISTANT LIFT
- COMPACT, DUMBWAITER

#### LIFT ASSEMBLIES

- CABINS
- PASSENGER CABINS
- FREIGHT / GOODS CABINS
- FIREFIGHTING CABINS
- PANORAMIC CABINS

#### DOORS

- AUTOMATIC DOORS WITH VVVF OPERATOR
- FOLDING DOORS
- SEMI-AUTOMATIC LANDING DOORS
- CIRCULAR DOORS
- MODERNIZATION DOORS

#### ELECTRONICS

- CONTROLLERS
- CAR AND LANDING OPERATING PANELS
- PRE-WIRING
- HYDRAULIC ELEVATION SYSTEMS
- PISTON AND CYLINDER ASSEMBLY
- POWER UNITS
- CAR FRAMES
- GUIDE RAILS
- WIRE ROPES - HYDRAULIC OIL

#### • TRACTION ELEVATION SYSTEMS

- TRACTION MACHINES
- CAR SLINGS
- COUNTERWEIGHT SLINGS
- GOVERNORS
- GUIDE RAILS
- WIRE ROPES



Head offices - Export Sales: Kilkis Industrial Area, P.O. Box 25, Post Code 61 100, Kilkis, Greece Operator: +30 23410 38 100, Fax: +30 23410 38 200, E-Mail: headoffice@kleemann.gr



Kilkis Industrial Area, Post Code 61 100, Kilkis, Greece, Operator: +30 23410 75 730, Fax: +30 23410 75 733, E-Mail: commercial@klefer.gr, www.klefer.gr

**KLEEMANN** Yukari Dudullu, Türker, Cad No 34 34775, Ümraniye Istanbul TÜRKIYE, Tel.: +90 216 4662267, Fax: +90 216 4662285,

KLEEMANN Golubinačka b.b, Šimanovci, Beograd Serbia - Montenegro, Tel/fax (+381 22) 480-280, 480-090, Liftovi E-Mail: office@kleemann.co.yu

**KLEEMANN** 63 Marasesti Blvd. Sector 4, Bucharest, Romania, Tel.: 0040 21 3367739, Fax: 0040 21 3374428

www.kleemannlifts.com

# C X VOLIR ELEXIBLE HYDRAULIC SOLUTION



Your 1st Choice in Lifts

# FlexyLIFT YOUR FLEXIBLE HYDRAULIC SOLUTION

FlexyLIFT means flexible dimensions: ideal for any building with pit and headroom limitations for rated load from 450kg to 1.000kg.

**FlexyLIFT** means **flexible machine room location**: one product, two solutions;

FlexyLIFT MRL, no machine room at all!

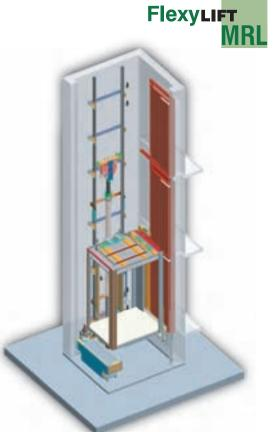
FlexyLIFT MR, minimum requirement for a small cabinet —it includes the power unit and the controllerand almost no need for pit depth.

FlexyLIFT means flexible, state of the art, environment friendly, hydraulic solution by KLEEMANN, Your 1st Choice in Lifts.

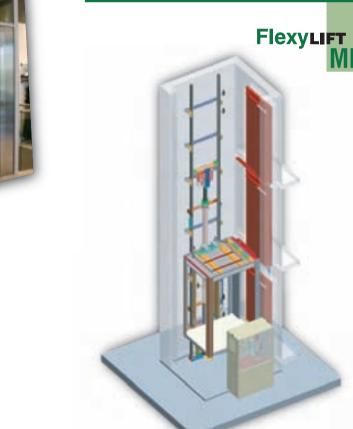
# THE FEATURES OF FlexyLIFT

- Minimum requirements for shaft pit dimensions: 350mm for FlexyLIFT MR and 900mm for FlexyLIFT MRL
- Minimum requirements for headroom dimensions: 2600mm
- High quality electronic valve at the power unit
- Retractable cabin roof balustrade (complete with electric sensor)
- Shaft pit prop (complete with electric sensor)
- Telescopic toeguard (complete with electric sensor)
- Exceptional leveling accuracy (max ± 3mm) and very smooth ride
- Automatic emergency evacuation
- Ease of installation
- Mechanism to ensure installer's safety when operating in the shaft pit or on the top of the cabin
- Rated load from 450kg up to 1.000kg
- Type Examination Certificate according to Directive 95/16 EC
- Noiseless operation
- Max speed: 1,0 m/sec
- Kleemann Flexibility, Guarantee and Support





Technical specifications	FlexyLIFT MRL 450	Flexylift MRL 630	Flexylift MRL 1000	
Rated load (Kg)	450	630	1000	
Persons	6	8	13	
Max. travel (m)	25	22	30	
Max. speed (m/sec)		1,0		
Min. pit depth (mm)	900	900	1000	
Min. headroom (mm)	2600			
Max. suspended load (Kg)	1160	1790	2200	
Max. cabin weight (including car door) (Kg)	570	1020	1020	
Ram (mm)	Ø <b>120</b>	Ø120	Ø <b>150</b>	



Technical specifications	FlexyLIFT MR 450	FlexyLift MR 630	FlexyLIFT MR 1000
Rated load (Kg)	450	630	1000
Persons	6	8	13
Max. travel (m)	25	22	30
Max. speed (m/sec)		1,0	
Min. pit depth (mm)	350	350	400
Min. headroom (mm)		2600	
Max. suspended load (Kg)	1160	1790	2200
Max. cabin weight (including car door) (Kg)	570	1020	1020
Ram (mm)	Ø <b>120</b>	Ø <b>120</b>	Ø <b>150</b>

# FlexyLIFT IS OFFERED WITH:

## **KLEEMANN ELECTRONIC VALVE C-LRV**



## **VVVF AUTOMATIC DOORS**



## **EcoLogic KIT\***

**Environment friendly features such as:** 

- Biodegradable hydraulic oil
- **■** Low energy consumption LED lights for both cabin and shaft lighting
- Special energy saving functions of the controller, during "STAND BY" mode
- \*offered as optional KIT

## **VARIOUS CABINS IN** ATTRACTIVE DESIGNS



## **LARGE VARIETY OF COPs LOPs**



- Guaranteed compatibility of all components
- Detailed installation, operation and maintenance manuals
- Functional packing design





